GLOBAL INSTITUTE OF SCIENCE & TECHNOLOGY

Institute of Science & Technology

Global

(An Institution of ICARE)

Affiliated to WBSCT&VE&SD II Approved By AICTE II ACCREDITED BY NBA (DME, DEE, DCS& T, DCE)

Ref. No. 172 /GIST/ICARE/HALDIA

Dated : 1402 2023

NOTICE

As per notification of WBSCT&VE&SD vide memo no. WBCTVESD/TED/2022-23/0975 Dated February 15, 2023, all 1st Yr (1st Sem.) and 2nd Yr (3rd Sem., VOCLET) students admitted in CE, ME, EE and CS&T Department, in this current Academic Session 2022-2023 are instructed to complete the 'Online Registration Process' visiting the Council's website sctvesd.wb.gov.in within 22nd February,2023

Students must fill in the registration form in online mode, uploading his/her recent colour photo and signature with uploading the required documents as mentioned in the portal after carefully verification will click on the 'Final Submit Button'.

Through online payment gateway (Debit Card/Credit Card/Net Banking/UPI) students have to deposit the Registration Fee of Rs.200/-(Rs.100/- for Kanyashree students) as mentioned in the Council's Notice.

Kanyashree candidates will submit the supporting document at this institute office for validation of registration, from institute level.

Finally, all students [1st yr and 2nd yr, VOCLET] have to submit the signed hard copy (signed by the student and their guardian in respective column) of the registration application form at institute's office.

For any other information and assistance students can meet or contact with their concerned Department In-Charge.

N.B. Detail instruction sheet is attached herewith.

Principal, GIST



WEST BENGAL STATE COUNCIL OF TECHNICAL & VOCATIONAL EDUCATION

AND SKILL DEVELOPMENT

(A Statutory Body under Government of West Bengal Act XXVI of 2013) Department of Technical Education, Training & Skill Development, Government of West Bengal Karigari Bhawan, 4th & 5th Floor, Plot No. B/7, Action Area-III, Newtown, Rajarhat, Kolkata-700160

Memo No.: WBSCTVESD/TED/2022-23/0975

Dated, Kolkata, the 15th February, 2023

NOTIFICATION

Online Registration for Diploma in Engineering & Technology & Diploma in Pharmacy, 2022-23

This is for information of the Principals/Principals-in-Charge/Institutional Heads of all Polytechnics and Pharmacy institutes under the affiliation of this Council that **Online Registration** of the students admitted in the academic session 2022-23 has been opened in Council's website <u>sctvesd.wb.gov.in</u> from <u>15th February</u>, 2023 till 25th February, 2023.

Students who have taken admission to the above mentioned courses in the Academic Session 2022-23, will have to register themselves by clicking on the <u>"Online Application - Student</u> **Registration**" tab of the Council's website <u>sctvesd.wb.gov.in</u> by providing necessary information.

Students have to fill in the registration form online, upload recent colour photo & Signature and upload the required documents. (Scanned from ORIGINALS only), deposit the registration fee of Rs.200/- (Rs.100/- for Kanyashree) through online payment gateway (Debit Card / Credit Card / Net Banking / UPI). Registration fees will have to be submitted through online Portal of the Council only.

All application for Registration and all fees related to the same will only be through the mentioned portal. Head of the Institutes can see the list of students applied for <u>registration</u> through **"Institute Login"** panel of the Council's website <u>sctvesd.wb.gov.in</u> and they will have to validate registration of each and every student after due verification of the data provided by the students. For the Kanyashree candidates, original document in respect of Kanyashree is to be verified at the Institute level prior to validation of registration.

<u>User ID and Password will be sent to the email address of respective Polytechnics /</u> <u>Institutes.</u> Institutes will have to validate the registration of the students through '**Institute Login**' as instructed.

The Institutes are requested to give a suitable notification on the notice boards advising their newly admitted students to complete online registration process within the specified last date.

Principals / Principals-in-Charge / Institutional Heads are requested to take note of the above and ensure that all students are registered within due time. Any prayer for extension of date for registration may not be entertained later.

Chief Administrative Officer **WBSCTVE&SD**

NOTE: Detailed procedure for student registration in the new Council portal is given in User Manual: "STUDENT REGIATRTION PROCESS"

User Manual: STUDENT REGIATRTION PROCESS



West Bengal State Council of Technical and Vocational Education and Skill Development

Department of Technical Education, Training and Skill Development,

Govt. of West Bengal

Version: 1.0

Release Date: 15.02.2023

Document No: NIC/Council/SRP/2023/15/02/10

INDEX

SL. No.	Item	Page No.
1.	How to register as student	2
2.	How to login as student	3
3.	How to final submit the registration form	4

1. How to register as student:

Step-1: Open any browser and type in the URL https://sctvesd.wb.gov.in

Step-2: Click on "Student Registration" sub menu under the main menu "Online Application".



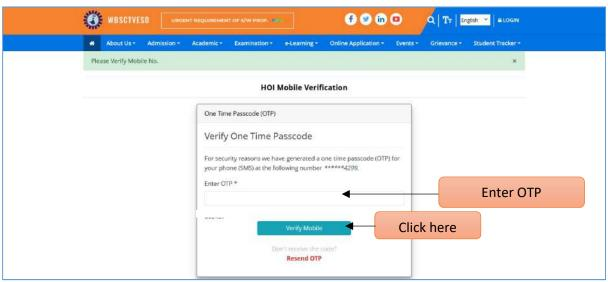
- Step-3: Select Registration category type from the drop down list as "Polytechnic Registration".
- Step-4: Select examination/application type from the drop down list as "Examination/Application Name" drop down list.
- Step-5: Enter 1st three letter of "Institute Name" and institute Name drop down list will appear, select the suitable institute.
- Step-6: After giving "Registration Name", "Exam/Application Name" and "Institute Name", "Institute Code" and "Course Name" list will auto populate accordingly. User will select course from course list.
- Step-7: Enter aadhaar number and mobile number.

Note: Previously registered mobile number will auto populate after entering the Aadhaar number.

Step-8: Click on "Submit for registration" button to submit the application form.

nstitute Student Re	gistration Po	rtal			
Institute Student Registration	ν.				
Registration For*		Select Exam/Application name *		Institute Name	
Polytechnic Registration		Select course name	÷		
Institute Code *		Year of Admission *		Registration N	umber (Bangla Shiksha Portal)
		2022-23			
Select course name *					
Select course name	~				
Aadhar No.*	Mobile No.				
Aadhar No,	Mobile N	0.			

Step-9: Enter OTP which will be sent to respective mobile number and click on "Verify Mobile" button.

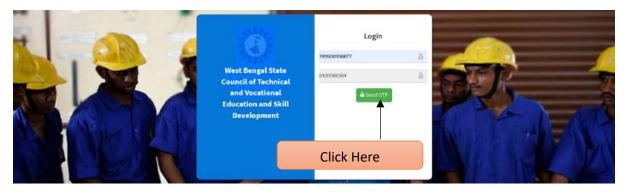


Step-10: Enter Captcha and click on "Login" button.

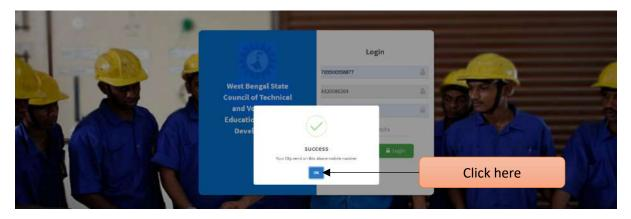


2. How to login as student:

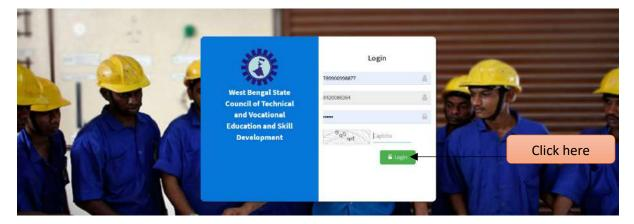
Step-1: To re-login as student, enter "Aadhaar Number" and mobile number will auto populate in the screen and click on "Send OTP" button.



Step-2: Click on "OK" button to move forward.



Step-3: Enter OTP which will be sent to respective mobile number, enter captcha and click on "Login" button.



3. How to final submit the registration form:

Step-1: After successful log in "Student Dashboard" will be open.



- Step-2: Click on main menu "Student Registration" under sub-menu "Profile".
- Step-3: Student registration form will be shown in the screen. Click on "Next" to Continue

Гаb-1								
Student Dashboard							Student Adm	
2 Dashboard	Student Registration Form						🏚 Dashboard 🗉 🛎 Student Details Vi	
 Profile ~ Student Registration 	Basic Details							
IE Payment Type List	&:	oto Qx Signature	ualifications Final Submit					
	Institute Details							
	Institute Name *	Institute Code *			Institute Category *			
	Memari Government Polytechnic		MEM			Govt		
	Year of Admission *		Course name *			Select Exan	VApplication name *	
	2022-23		Civil Engineering			1st Year D	Diploma in Engineering & Technology	
	Next> Click	here						
lab-2	-							
Student Dashboard	=						Student Adı	
B Dashboard	Student Profile						👸 Dashkoard — 🏦 Studest Details 1	
🕏 Profile 🗸 🗸	Basic Details							
Student Registration Payment Type List	Institute Details Basic Details Photo & Signal	Qualifica	tions Final Submit					
	Basic Details							
	First name *	Middle name		Last name *				
	Enter First name	Enter Middle	e name	Enter Last na	me			
	Father name	Mother name		Guardian nam	e*		Relationship with Guardian *	
	Enter Father name	Enter Mothe	e name	Enter Mothe	Bame		Relationship with Guardian	
	Citizenship *							
	- Select Citizenship -	¥						
	Aadhar No.*	Mobile No.*		Email ID *				
	789900938877	8420086364		Email 10.				
	Address 1 *							
	Address 1							
	Address 2							
	Address 2							
	Address 3							
	Address 3							
	State *		District *			Pin Code *		
	Select state	×			×			
	Caste *	Religion			Physically Chal	lenged *		
	Caste 👻	– Religion -	÷	×	- Physically		~	
	D.O.B*		Upload Aadhar * (.PDF only, M	fax 200KB)		Gender *		
	DD-MM-YYYY		Browse			– Select Ge	nder	
	Marital Status *		1. A					
	- Select Marital Status	÷						
						C	ick here	
	<previous next=""></previous>							

Step-4: Fill-up basic details thoroughly and Upload documents wherever applicable, then

click on "Save" button. When it shows "All data saved successfully", click on "Next" button.

Tab-3

Student Dashboard	=		Student Admin
🍘 Dashboard	Student Profile		🏟 Oashfioard — 🏛 Statient Details View
 Profile Student Registration 	Photo & Signature		
🔳 Payment Type List	Institute Details Basic Details Photo & Signature	Qualifications Final Submit	
	Photo & Signature		
	Upload Signature * (JPEG format between 100KB. Dim 250x320 pixels preferred)	ensions Upload Photo * (JPEG format between 100KB. Dimensions 250x320 pixels preferred)	
	Choose Files No file chosen	Choose Files No file chosen	
	< Previous Mext >		Click here

Step-5: Upload scan image of your signature in jpeg format within 100KB and Upload photo in jpeg format within 100KB, click on "Save" button. When saved successfully, click on "Next" button.

Tab-4

Student Dashboard	≣ Stude					
& Dashboard	Student Registration Form	6	Sashboard 💿 🌲 Student Details Viv			
 Profile Student Registration 	Qualification Details					
IE Payment Type List	Institute Details Basic Details Photo & Sign	Qualificat	ons Final Submit			
	Particulars of the last Examination Particulars	ssed				
	Select Board name *	Na	me of the Last Institut	e *		Year of Passing *
	Assam Board of Secondary Education	-	ndrews			2009
	Examination Qualified - Class 10	Madhyamik/E Marks Obtained *	quivalent Examin	ation Percentage % *		
		250		41.667		

Step-6: In the Qualification Details Page, select the Board of the Qualifying exam as per eligibility criteria. Select the Board of the qualifying examination from the drop down list and input details of institute name, year of passing, total marks and the marks obtained out of the total marks in the respective fields. Once filled-up, click on "Save" button. When saved successfully, click on "Next" button.

Examination Name	Qualifying Examination				
1st Year Diploma in Engineering & Technology	Class 10 / Madhyamik /Equivalent Examination				
Lateral entry in Engineering & Technology	Class 12/Higher Secondary/Higher Secondary (Vocational)/Equivalent Examination/ITI (2 years continuous)				
Pharmacy	Class 12/Higher Secondary in Science Stream				

Tab-5

Student Dashboard	=	Student Admin
n Dashboard	Student Registration Form	🏟 Dashboard 🐘 🌢 Student Registration Form 👘 🖂 Final Submit
● Profile ✓ ▲ Student Registration I≡ Payment Type List	Final Submit Institute Details Basic Details Photo Qualifications Final Submit & Signature	
	Profile Submission Status Institute Details Basic Details Photo Sign Upload Educational Qualification Pay Registration Fee Final Submit Protesce Registration Fee Before Final Submit 1	

Note:

_

- Before final submit, please pay the registration fee by clicking on "Please pay registration fee before final submit" button.
- All the steps of Institute Details, Basic details, Photo Sign Upload, Educational Qualification need to be complete with a Green tick.

Step-7:	Click	x on "Proceed to Pay" button.		
Student Dashboard	1			Student Admin
🍰 Dashboard	Studer	at Payment	Click here	● Dashboard < 素New Student List > 素Student Payment
Profile ·	Paymer	it Type List		
Student Registration		Payment Type Name	Status	Action
	1	Student Registration Fee	Not Done	Proceed To Pay
				Click here

Step-8: Click on "Confirm Pay" button to move forward.

Student Dashboard	=			Student Admin
Sachboard	Affiliation		8 0#	hboard — 🍂 Still E Pay — 🇯 Payment Proceed
🕐 Profile 🤇	Proceed To Pay For :: Stud	dent Registration		
		Student NAME:		
		Description	Value	
		Registration Fee	₹200	
			Total: ₹200	
			Confirm Payme	nt
			Click her	e

- Step-9: User will get option to pay the registration fee from the "Payment Type List" sub-menu. You will be directed to the payment site for online payment of the Registration fees.
- Note: After successful payment user will get a payment receipts.

Student Dashboar	rd	=					Student Admin
B Dashboard		Studer	nt Payment		🚯 Dashboard	- #New Rudent List	- Situdent Payment
Profile Student Registration	*	Paymer	nt Type List				
🗮 Payment Type List		.#	Payment Type Name	Status		Action	
Î		1	Student Registration Fee	Not Done		Proceed To Pay	
Click here							

Step-10: After successful payment, go through the Application Preview, save or print a copy of the Application form and click on "Final Submit" button.

Student Dashboard		Student Admin
2 Dashboard	Student Registration Form	🏨 Dashinoard — 🛔 Student Registration Form — 🖂 Final Submit
 ♥ Profile ~ ▲ Student Registration I≡ Payment Type List 	Final Submit Institute Defails Basic Defails Photo Qualifications Final Submit 8 Signature	
	Protile Submission Status institute Details Basic Details Basic Details Photo Sign Upload Educational Qualification Pay Registration Fee Final Submit Chease Pay Registration Fee Status Final Status Provicus 	Application Preview Final Submit
		Click here
		8 Page